Managed Care Considerations in the Management of Hepatitis C Virus Infection

Bruce R. Bacon, MD

Abstract

Chronic hepatitis C virus (HCV) infection has been dubbed the "silent epidemic" because the infection remains quiescent for years, even decades, before clinically significant symptoms appear. The majority of Americans currently living with chronic HCV infection were infected before testing for the virus in blood products began in the early 1990s; therefore, an "age wave" of HCV infection complications is expected to occur as these individuals enter their 50s and 60s. Treating HCV infection and liver diseases in an elderly population will bring challenges specific to this population. Also, the current gold standard therapy for HCV infection, combination pegylated interferon and ribavirin, results in lower rates of sustained virologic response (SVR) in elderly populations, with higher risks of cytopenia and anemia. The age-related increase in HCV-related morbidity and mortality is expected to result in dramatically higher medical costs. Several comorbidities are associated with HCV infection, including human immunodeficiency virus infection, which can impact the efficacy of treatment, outcomes, and medical costs. Although costeffective and moderately efficacious therapies exist to manage chronic HCV infection, none are ideal in terms of efficacy and safety, and all have significant barriers to use. The introduction of newer therapies, including the protease inhibitors, has the potential to shift the natural history of chronic HCV infection by triggering much higher SVR rates in treatment-naïve patients, nonresponders to previous therapies, and those who have relapsed following therapy.

(Am J Manag Care. 2011;17:S116-S122)

For author information and disclosures, see end of text.

Introduction

It has only been 22 years since the identification of the hepatitis C virus (HCV).^{1,2} Today, however, HCV infection is the most common blood-borne disease, with 2.7 to 3.9 million Americans and 130 to 170 million people worldwide chronically infected.^{3,4} Chronic HCV infection has been dubbed the "silent epidemic" because the infection remains quiescent for years, even decades, before clinically significant symptoms appear.⁵ Given that the majority of Americans currently living with chronic HCV infection were infected before testing for the virus in blood products began in the early 1990s, an "age wave" of HCV infection complications is expected to occur as these individuals enter their 50s and 60s.⁶⁻⁹

Currently, an estimated 66% of patients with HCV infection in the United States are baby boomers (those born between 1944 and 1964), with a prevalence up to 3-fold higher in those 40 years and older.⁹ Unfortunately, many of these individuals are not aware that they are infected.⁶ By 2015, over 3 million people may have HCV infection which has been present for more than 20 years, resulting in a significant increase in the incidence of hepatic disease associated with the virus.^{7,8} A multiple cohort model of HCV infection prevalence and disease progression estimated that 25% of patients with HCV infection would experience cirrhosis in 2010, and 45% by 2030. The prevalence of hepatic decompensation and liver cancer was expected to increase for at least another decade.⁵

In parallel with these estimates, significant growth in inpatient and outpatient visits for HCV infection were observed during the 1990s, along with a significant increase in the rate of hepatocellular carcinoma (HCC). HCV infection is responsible for at least half of the increase.¹⁰⁻¹² The number of HCC cases in the United States is predicted to nearly double by 2030, and then the rate is expected to plateau.¹³

Canadian hospitalizations for HCV-related liver complications increased 4-fold between 1994 and 2004, or 15% to 18% annually (P <.0005), with the largest annual increase in patients aged 40 to 59 years.¹⁴ Grant et al reported similar temporal trends in HCV-related hospitalizations in the United States.¹⁵

Treating HCV infection and liver diseases in an elderly population will bring challenges specific to this population. For instance, antiviral therapy is limited by existing comorbidities such as hypertension, heart failure, chronic obstructive lung disease, diabetes, and coronary heart disease, all of which are more prevalent in older patients.¹⁶ Also, the current gold standard therapy for HCV infection, combination pegylated interferon and ribavirin, results in lower rates of sustained virologic response (SVR) in elderly populations, with higher risks of cytopenia and anemia.¹⁷⁻¹⁹

Healthcare Resource Use

Chronic HCV infection exerts a significant toll on patient quality of life and results in significantly increased healthcare costs, with annual healthcare-related costs exceeding those for cardiovascular disease and type 2 diabetes.²⁰ An analysis of medical and pharmacy claims from 325,000 managed care organization members diagnosed with HCV infection described median annual medical costs that were \$4600 (1999 US dollars) higher for the HCV infection cohort than for those without the disease (HCV-related costs were \$2470 higher).²¹ Another analysis in a similar population determined that costs were 26% higher in patients with HCV infection than in those without. Compared with patients with genotype 1 HCV infection, costs were generally higher in patients with genotypes 2 and 3 (\$9877 vs \$12,433, respectively [2007 US dollars]), even though patients with genotypes 2 and 3 are typically less likely to develop cirrhosis because they are more likely to receive antiviral treatment (62%) than patients with genotype 1 (35%).²⁰

Hepatitis C infection accounts for approximately 53,200 annual hospitalizations in the United States, with the cost of liver-related hospitalizations estimated at \$742.8 million (1995 US dollars). Patients with concomitant alcoholism experience far higher hospitalization rates and costs.²²

An analysis of data from the 2009 US National Health and Wellness Survey that compared health-related quality of life (HRQoL) and healthcare resource use between infected and noninfected patients found significantly lower levels of HRQoL in the HCV infection cohort, particularly in the physical component score and health utilities (both P <.0001). Those with HCV infection also had more emergency department and physician visits in the past 6 months (0.59 vs 0.55 and 7.7 vs 5.9, respectively, both P <.05).²³

Because the long-term clinical consequences of HCV infection tend to occur during middle age, when individuals are still employed in the workforce, indirect costs related to productivity must also be considered. Su et al compared employee records from several large employers in the United States. Patients with HCV infection were absent an average of 4.15 more days than those without HCV infection. Annual healthcare costs were \$8352 higher in those with HCV infection compared with those without.²⁴

The age-related increase in HCV-related morbidity and mortality is expected to result in dramatically higher medical costs. One estimate predicted that during 2010 to 2019, direct medical expenditures for HCV-related conditions would reach \$10.7 billion, societal costs \$21.3 billion, and indirect costs related to deaths in those younger than 65 years \$54.2 billion (all cost are in 1999 US dollars).²⁵

Comorbidities Associated With HCV Infection

Several comorbidities are associated with HCV, each of which can impact the efficacy of treatment, outcomes, and medical costs.²⁶⁻²⁸ Human immunodeficiency virus (HIV) coinfection is particularly prevalent, given that both viruses are transmitted through blood. A prospective evaluation of 4364 HCV-infected veterans at 24 medical centers found that 8.4% of those tested positive for HIV.29 Sherman et al identified an HCV infection prevalence of 16.1% in an HIV-infected representative sample from the US Adult Acquired Immunodeficiency Syndrome (AIDS) Clinical Trials Group, similar to the 19% identified in an analysis of 10,481 HIV-infected individuals in community medical clinics.^{30,31} The risk of coinfection, as expected, is much higher in high-risk groups, with 37% of HIV-infected veterans who engaged in high-risk behavior also coinfected with HCV.32

Patients infected with both viruses demonstrate significant barriers to effective management of either condition, including a greater likelihood of substance abuse and a mental health diagnosis.³² They are also significantly more likely to progress to cirrhosis and have decompensated liver disease (relative risk, 2.92, 95% confidence interval [CI], 1.70-5.01).³³⁻³⁵

Coinfection with HCV affects the progression of HIV infection, and it is independently associated with a 70% increased risk of progression to a new AIDS-defining clinical event or death (hazard ratio, 1.7; 95% Cl, 1.26-2.30).³⁶ Because individuals with HIV infection now live longer due to highly active antiretroviral therapy, HCV infection has become the leading non-AIDS-related cause of death in coinfected patients.^{37,38}

Other common comorbidities include diabetes, obesity, and end-stage renal disease (ESRD). A cross-sectional retrospective review of the medical history of 800 patients with HCV infection found a 44% increased risk of diabetes and a 25% increased risk of obesity (P = .001 and P = .041, respectively), while the incidence of ESRD was 13 times higher than that of the general population.²⁶ Patients with HCV were also more likely to be diagnosed with depression (P < .001).

Reports

Economic Implications of Treatment

The clinical issues related to treatment decisions in chronic HCV infection were discussed in the article by Schiff³⁹ in this supplement. This paper focuses on the economic implications of HCV infection. While it is clear that treatment improves overall outcomes, just one-third of patients with HCV infection currently have their disease medically managed, and currently available therapies are effective in just half of those infected.^{40.42}

However, long-term data are emerging in support of the theory that early treatment of chronic HCV infection may reduce the risk of cirrhosis, liver failure, and HCC, and may increase life expectancy.^{43,45} If treatment can reduce the risk of these conditions, it has the potential to significantly affect overall costs. For example, the cost of HCC in the United States is \$454.9 million; almost all cases of HCC are associated with HCV infection.⁴⁶

Such cost benefits, however, only accrue in patients who have cleared the virus. Davis et al estimated that if 30% of patients with HCV were diagnosed, and 25% of those received treatment, the incidence of cirrhosis in 2020 would decline by just 1%. Treating half of those diagnosed would lead to a reduction of 8.8%, and treating all would result in a reduction of 15.8%.⁵

The cost benefit of treatment versus no treatment depends, to a certain extent, on the population studied and HCV genotype. Yeh et al assessed the cost utility of pegylated interferon alfa-2a or alfa-2b combined with ribavirin compared with no therapy in treatment-naïve male patients aged 45 or 55 years with liver fibrosis but no cirrhosis. Treatment regimens were more cost-effective than no treatment, producing significantly lower lifetime HCV-related medical costs in patients with genotypes 2 and 3, but not in those with genotype 1.⁴⁷

In a multinational trial, treatment with pegylated interferon alfa-2a was cost-effective in patients with persistently normal aminotransferase levels; it was estimated to reduce the risk of cirrhosis at 30 years from 32% with no treatment to 19% with combination therapy, and increased qualityadjusted life-years (QALYs) by 0.74 at an incremental cost per QALY gained of €16,831 (2004 euros) in patients with genotype 1 HCV infection. For patients with genotype 2 or 3, the 30-year risk of cirrhosis would fall to 9%, and QALYs would increase 1.34 years at an incremental cost per QALY gained of €3000.⁴⁸

Treatment may also be cost-effective in prison populations, with a comprehensive therapy program using consensus interferon with weight-based ribavirin in the North Dakota prison system demonstrating a 45% cost savings and an SVR of 54.2% in those with genotype 1 HCV infection (SVR of 75% in those with genotypes 2 and 3 infection).⁴⁹

Several analyses suggest that treatment is also costeffective in individuals with HIV coinfection. Kuehne et al estimated the cost utility and effect on quality of life of several HCV infection therapies (no treatment, monotherapy for 48 weeks with interferon or pegylated interferon; combination therapy with interferon/ribavirin for 24 and 48 weeks, or pegylated interferon and ribavirin for 48 weeks).⁵⁰ Combination therapy for 48 weeks provided the greatest quality-adjusted life expectancy gains, with a cost-effectiveness of less than \$50,000 per QALY for all genotypes, and an incremental cost-effectiveness ratio of \$11,600 per QALY compared with no therapy. Monotherapy in patients intolerant of ribavirin was also cost-effective.⁵⁰

Hornberger et al used a Markov model performed from a US societal perspective to report that pegylated interferon is cost-effective compared with nonpegylated interferon or no therapy in patients with HCV and HIV coinfection. Pegylated interferon/ribavirin increased QALYs by 0.73 compared with interferon/ribavirin, and by 0.94 years compared with no therapy, with an incremental cost-effective-ness ratio of \$2082 and \$5187 per QALY gained, respectively (2004 US dollars).⁵¹

The timing of therapy is also important, with evidence of greater cost-effectiveness when therapy is provided at the mild stage of the disease rather than the moderate stage for patients less than 65 years of age. 52

Cost Utility of Current Treatments

The current gold standard in treatment of chronic HCV infection is 24 to 48 weeks of pegylated interferon/ribavirin.¹⁶ Although 2 forms of pegylated interferon are available, a head-to-head trial comparing pegylated interferon-alfa-2a to pegylated interferon-alfa-2b in treatment-naïve patients with genotype 1 HCV infection demonstrated similar SVR rates and safety profiles. However, patients in the standard pegylated interferon alfa-2a group experienced a higher relapse rate (31.5%) than those in the standard-dose pegylated interferon alfa-2b group (23.5%) or low-dose pegylated interferon alfa-2b group (20%).⁵³

Although pegylated interferon is more expensive than regular interferon, it has a higher sustained response rate, longer half life, and less-frequent dosing.^{54,55} Thus, in several studies, pegylated interferon was shown to be more cost-effective than interferon/ribavirin combination therapy.

Buti et al used a Markov model to assess 4 therapeutic strategies with pegylated interferon alfa-2b/ribavirin or interferon alfa-2b/ribavirin. The incremental cost-effec-

tiveness ratio of a fixed-dose pegylated combination was &8478 per life year (LY) saved and &3737 per QALY gained compared with interferon alfa-2b/ribavirin. Ensuring patient compliance and using weight-adjusted doses of ribavarin reduced the incremental cost-effectiveness ratio to &1636 per LY saved and &721 per QALY gained, leading the authors to suggest that weight-based pegylated interferon alfa-2b/ribavirin was the most cost-effective strategy, assuming good patient compliance.⁵⁶

An analysis of data from 2 trials comparing pegylated interferon/ribavirin with interferon/ribavirin determined that the pegylated interferon combination reduced the relative risk of remaining infected by 17% compared with interferon, with an SVR of 55%. The incremental discounted cost per QALY gained for 48 weeks of dual therapy with pegylated interferon/ribavirin was £12,123 compared with interferon/ribavirin, making it cost-effective.⁵⁷

Several studies have assessed cost differences between pegylated interferon alfa-2a and alfa-2b. Malone et al used a decision analysis model to compare flat ribavirin dosing regimens for each or a weight-based ribavirin regimen with pegylated interferon alfa-2b in a hypothetical cohort of 100 patients with chronic HCV infection (75% of whom had genotype 1 virus). The analysis was conducted from a managed care perspective. There were no significant differences in SVR rates between the groups for patients with genotype 1. However, patients with genotype 1 virus in the pegylated interferon alfa-2a/flat ribavirin dose group had a higher early virologic response rate at 12 weeks (81%) than the pegylated interferon alfa-2b/flat ribavirin dose group (71%) and the pegylated interferon alfa-2b/weight-based ribavirin group (74%). Thus, more patients in the pegylated interferon alfa-2a group continued to receive treatment without additional benefit, which increased the cost for this cohort.⁵⁸ This resulted in a 19.4% cost reduction per successful treatment (defined as SVR) in the pegylated interferon alfa-2b/ ribavirin flat dosing cohort (\$37,638) (2004 US dollars) compared with the pegylated interferon alfa-2a/ribavirin cohort (\$46,717).

Brixner et al used a retrospective database analysis to compare treatment persistence and cost of therapy between the 2 pegylated interferons in patients with HCV infection in a large US health plan. Their analysis demonstrated an 18% lower rate of adherence to pegylated interferon alfa-2b at 48 weeks (P = .013), with mean all-cause costs and HCV-related costs at 6 months significantly lower in the pegylated interferon alfa-2a/ribavirin cohort (P = .0368 and P < .0001, respectively). Annualized mean costs for all causes and for HCV-related causes were also significantly lower in the pegylated interferon alfa-2a cohort (P = .0060 and P = .0167, respectively).⁵⁹

Sullivan et al used a Markov model to evaluate the cost-effectiveness of peginterferon alfa-2a or alfa-2b combination therapy with ribavirin from a US healthcare payer perspective using genotype to guide treatment duration. More patients given peginterferon alfa-2a with genotypes 1 or 2/3 HCV infection achieved an SVR than those given peginterferon alfa-2b (46% vs 76% and 36% vs 61%, respectively). In patients with genotype 1, peginterferon alfa-2a plus ribavirin increased QALY by 0.70 a year compared with interferon alfa-2b plus ribavirin, with a cost-effectiveness ratio of \$2600 per QALY gained. The QALY increase in patients with genotype 2/3 was 1.05 with peginterferon alfa-2a compared with interferon alfa-2b plus ribavirin. The incremental cost-effectiveness ratio never exceeded \$16,500 per QALY, making peginterferon alfa-2a more cost-effective than peginterferon alfa-2b in this model.⁶⁰

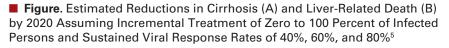
A German Federal Ministry of Health and Social Security health technology assessment of the effectiveness and costeffectiveness of initial combination therapy with pegylated interferon/ribavirin in patients with chronic HCV used data from 9 randomized clinical trials, 2 health technology assessments, 1 Cochrane review, 2 meta-analyses, and 7 economic evaluations. It concluded that pegylated interferon/ribavirin was superior in terms of efficacy (as measured by SVR rates) to interferon/ribavirin or interferon monotherapy, and reduced the number of non-SVR cases by 17%. Combination interferon/ribavirin was cost-effective compared with interferon monotherapy, while pegylated interferon/ribavirin resulted in an incremental cost-effectiveness ratio of €9800 (2002 euros) per QALY gained.⁶¹

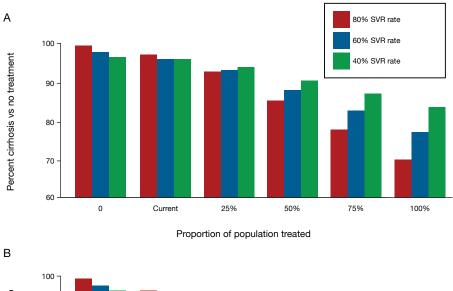
Similar studies in other countries produced comparable results—pegylated interferon/ribavirin is a cost-effective therapy for treatment-naïve patients with chronic HCV when compared with interferon/ribavirin.⁶²⁻⁶⁵

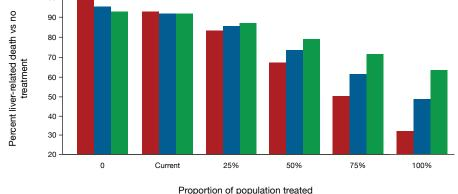
The adverse effects of combination therapy and impact on quality of life, however, should also be considered. Perrillo et al evaluated the impact of pegylated interferon alfa-2a monotherapy or interferon alfa-2b/ribavirin on HRQoL, work productivity, and medical resource utilization. During 48 weeks of therapy, patients in the monotherapy cohort experienced less impairment across all measures of work functioning and productivity, required fewer prescription drugs for adverse effects, and were more adherent to therapy than those in the combination cohort.⁶⁶

Hassanein et al found higher HRQoL in patients receiving combination therapy with pegylated interferon than with combination non-pegylated interferon, although

Reports







infection, none are ideal in terms of efficacy and safety, and all have significant barriers to use.^{54,69,70} The introduction of newer therapies, including the protease inhibitors, has the potential to shift the natural history of chronic HCV infection by triggering much higher SVR rates in treatment-naïve patients, nonresponders to previous therapies, and those who have relapsed following therapy.71-74 As of publication time, none of these new agents were approved for use in HCV infection, so drug costs are not available. Therefore, it is not possible to assess their costeffectiveness over the lifetime course of chronic HCV infection. Nonetheless, a predictive analysis suggests that using these new agents in half of those currently infected with HCV could reduce the risk of cirrhosis by 15.2% after 10 years; treating all patients currently infected could lead to a 30.4% risk reduction. New agents could also result in significant reductions in the number of patients with decompensated liver disease and HCC. Such

SVR indicates sustained viral response.

Reprinted with permission from Davis GL, Alter MJ, El-Serag H, et al. *Gastroenterology*. 2010;138(2):513-521, 521 e511-e516.

patients receiving pegylated interferon alfa-2a monotherapy experienced less impairment in HRQoL.⁶⁷

Current guidelines recommend evaluation of patients on combination therapy at 12 weeks to assess viral response and minimize antiviral-related morbidity and costs.¹⁶ In an analysis of the efficacy and cost-effectiveness of such assessments, Wong et al found they reduced the duration of antiviral therapy by 40% to 44%, resulting in antiviral cost savings of 44% to 45% compared with 48-week dosing in patients with genotype 1 HCV infection. There were no differences in costs or outcomes, however, in patients with genotype 2 or 3 infection.⁶⁸

Looking to the Future

Although cost-effective and moderately efficacious therapies are currently available to manage chronic HCV

reductions may provide significant cost benefits in managed care settings (Figure).⁵

Acknowledgment: Editorial support for this manuscript was provided by Debra Gordon, MS, of GordonSquared, Inc.

Author Affiliation: Saint Louis University School of Medicine, St Louis, Missouri.

Funding Source: Financial support for this work was provided by Merck & Co, Inc.

Author Disclosure: Dr Bacon reports being a consultant or a member of the advisory board for Gilead, Merck, Romark Laboratories, Three Rivers Pharmaceuticals, and Vertex. He also reports being a member of the data safety monitoring board for Gilead, Isis, and Vertex. Dr Bacon has served as a member of the speakers' bureau for Gilead, Merck, and Three Rivers Pharmaceuticals. He has received grants from Bristol-Myers Squibb, Gilead, Merck, Roche Laboratories, Romark Laboratories, Three Rivers Pharmaceuticals, Vertex, and Wyeth.

Authorship Information: Concept and design; drafting of the manuscript; and critical revision of the manuscript for important intellectual content.

Address correspondence to: Bruce R. Bacon, MD, Saint Louis University School of Medicine, 3635 Vista Ave, St Louis, MO, 63110. E-mail: baconbr@ slu.edu.

REFERENCES

1. Kuo G, Choo QL, Alter HJ, et al. An assay for circulating antibodies to a major etiologic virus of human non-A, non-B hepatitis. *Science.* 1989;244(4902):362-364.

2. Choo QL, Kuo G, Weiner AJ, et al. Isolation of a cDNA clone derived from a blood-borne non-A, non-B viral hepatitis genome. *Science*. 1989;244(4902):359-362.

3. Centers for Disease Control and Prevention. Disease Burden from Viral Hepatitis A, B, and C in the United States. Last updated: November 15, 2010. Available at: http://www.cdc.gov/hepatitis/ HCV/StatisticsHCV.htm. Accessed February 8, 2011.

4. Lavanchy D. The global burden of hepatitis C. *Liver Int.* 2009; 29(suppl 1):74-81.

5. Davis GL, Alter MJ, El-Serag H, et al. Aging of hepatitis C virus (HCV)-infected persons in the United States: a multiple cohort model of HCV prevalence and disease progression. *Gastro-enterology*. 2010;138(2):513-521, 521 e511-516.

6. Committee on Government Reform and Oversight. Hepatitis C: Silent Epidemic, Mute Public Health Response. Washington, DC; 1998.

7. Marcus EL, Tur-Kaspa R. Chronic hepatitis C virus infection in older adults. *Clin Infect Dis.* 2005;41(11):1606-1612.

8. McHutchison JG, Bacon BR. Chronic hepatitis C: an age wave of disease burden. *Am J Manag Care*. 2005;11(10 suppl):S286-S295; quiz S307-S311.

9. Davis GL, Roberts WL. The healthcare burden imposed by liver disease in aging Baby Boomers. *Curr Gastroenterol Rep.* 2010; 12(1):1-6.

10. American Cancer Society. *Cancer Facts & Figures 2010.* Atlanta: American Cancer Society; 2010.

11. Everhart JE, Ruhl CE. Burden of digestive diseases in the United States Part III: Liver, biliary tract, and pancreas. *Gastroenterology*. 2009;136(4):1134-1144.

12. El-Serag HB. Epidemiology of hepatocellular carcinoma in USA. *Hepatol Res.* 2007;37(suppl 2):S88-S94.

13. Davis GL, Albright JE, Cook SF, et al. Projecting future complications of chronic hepatitis C in the United States. *Liver Transpl.* 2003;9(4):331-338.

14. Myers RP, Liu M, Shaheen AA. The burden of hepatitis C virus infection is growing: a Canadian population-based study of hospitalizations from 1994 to 2004. *Can J Gastroenterol.* 2008;22(4):381-387.

15. Grant WC, Jhaveri RR, McHutchison JG, et al. Trends in health care resource use for hepatitis C virus infection in the United States. *Hepatology*. 2005;42(6):1406-1413.

16. Ghany MG, Strader DB, Thomas DL, et al. Diagnosis, management, and treatment of hepatitis C: an update. *Hepatology*. 2009;49(4):1335-1374.

17. Hung CH, Lee CM, Lu SN, et al. Anemia associated with antiviral therapy in chronic hepatitis C: incidence, risk factors, and impact on treatment response. *Liver Int.* 2006;26(9):1079-1086.

18. Nudo CG, Wong P, Hilzenrat N, et al. Elderly patients are at greater risk of cytopenia during antiviral therapy for hepatitis C. *Can J Gastroenterol.* 2006;20(9):589-592.

19. Dahlan Y, Ather HM, Al-ahmadi M, et al. Sustained virological response in a predominantly hepatitis C virus genotype 4 infected population. *World J Gastroenterol.* 2009;15(35):4429-4433.

20. Davis KL, Mitra D, Medjedovic J, et al. Direct economic burden of chronic hepatitis C virus in a United States managed care population. *J Clin Gastroenterol.* 2011;45(2):e17-e24.

21. Armstrong EP, Charland SL. Burden of illness of hepatitis C from a managed care organization perspective. *Curr Med Res Opin.* 2004;20(5):671-679.

22. Kim WR, Gross JB, Jr, Poterucha JJ, et al. Outcome of hospital care of liver disease associated with hepatitis C in the United States. *Hepatology*. 2001;33(1):201-206.

23. Dibonaventura MD, Wagner JS, Yuan Y, et al. Humanistic and economic impacts of hepatitis C infection in the United States. *J Med Econ.* 2010;13(4):709-718.

24. Su J, Brook RA, Kleinman NL, et al. The impact of hepatitis C virus infection on work absence, productivity, and healthcare benefit costs. *Hepatology*. 2010;52(2):436-442.

25. Wong JB, McQuillan GM, McHutchison JG, et al. Estimating future hepatitis C morbidity, mortality, and costs in the United States. *Am J Public Health.* 2000;90(10):1562-1569.

26. Basseri B, Yamini D, Chee G, et al. Comorbidities associated with the increasing burden of hepatitis C infection. *Liver Int.* 2010;30(7):1012-1018.

27. Yuan JM, Govindarajan S, Arakawa K, et al. Synergism of alcohol, diabetes, and viral hepatitis on the risk of hepatocellular carcinoma in blacks and whites in the U.S. *Cancer*. 2004;101(5): 1009-1017.

28. Leutscher PD, Lagging M, Buhl MR, et al. Evaluation of depression as a risk factor for treatment failure in chronic hepatitis C. *Hepatology*. 2010;52(2):430-435.

29. Brau N, Bini EJ, Shahidi A, et al. Prevalence of hepatitis C and coinfection with HIV among United States veterans in the New York City metropolitan area. *Am J Gastroenterol.* 2002;97(8): 2071-2078.

30. Sullivan PS, Hanson DL, Teshale EH, et al. Effect of hepatitis C infection on progression of HIV disease and early response to initial antiretroviral therapy. *AIDS.* 2006;20(8):1171-1179.

31. Sherman KE, Rouster SD, Chung RT, et al. Hepatitis C Virus prevalence among patients infected with Human Immunodeficiency Virus: a cross-sectional analysis of the US adult AIDS Clinical Trials Group. *Clin Infect Dis.* 2002;34(6):831-837.

32. Backus LI, Boothroyd D, Deyton LR. HIV, hepatitis C and HIV/ hepatitis C virus co-infection in vulnerable populations. *AIDS*. 2005;19(suppl 3):S13-S19.

33. Martin P, Di Bisceglie AM, Kassianides C, et al. Rapidly progressive non-A, non-B hepatitis in patients with human immunodeficiency virus infection. *Gastroenterology*. 1989;97(6):1559-1561.

34. Soto B, Sanchez-Quijano A, Rodrigo L, et al. Human immunodeficiency virus infection modifies the natural history of chronic parenterally-acquired hepatitis C with an unusually rapid progression to cirrhosis. *J Hepatol.* 1997;26(1):1-5.

35. Graham CS, Baden LR, Yu E, et al. Influence of human immunodeficiency virus infection on the course of hepatitis C virus infection: a meta-analysis. *Clin Infect Dis.* 2001;33(4):562-569.

36. Greub G, Ledergerber B, Battegay M, et al. Clinical progression, survival, and immune recovery during antiretroviral therapy in patients with HIV-1 and hepatitis C virus coinfection: the Swiss HIV Cohort Study. *The Lancet.* 2000;356(9244):1800.

37. Soriano V, Garcia-Samaniego J, Valencia E, et al. Impact of chronic liver disease due to hepatitis viruses as cause of hospital admission and death in HIV-infected drug users. *Eur J Epidemiol.* 1999;15(1):1-4.

38. Bica I, McGovern B, Dhar R, et al. Increasing mortality due to end-stage liver disease in patients with human immunodeficiency virus infection. *Clin Infect Dis.* 2001;32(3):492-497.

39. Schiff ER. Diagnosing and treating hepatitis C virus infection. *Am J Manag Care.* 2011;17:S108-S115.

40. Camma C, Di Bona D, Schepis F, et al. Effect of peginterferon alfa-2a on liver histology in chronic hepatitis C: a meta-analysis of individual patient data. *Hepatology*. 2004;39(2):333-342.

41. Poynard T, McHutchison J, Manns M, et al. Impact of pegylated interferon alfa-2b and ribavirin on liver fibrosis in patients with

Reports

chronic hepatitis C. Gastroenterology. 2002;122(5):1303-1313.

42. George SL, Bacon BR, Brunt EM, et al. Clinical, virologic, histologic, and biochemical outcomes after successful HCV therapy: a 5-year follow-up of 150 patients. *Hepatology*. 2009;49(3):729-738.

43. Singal AG, Volk ML, Jensen D, et al. A sustained viral response is associated with reduced liver-related morbidity and mortality in patients with hepatitis C virus. *Clin Gastroenterol Hepatol.* 2010;8(3):280-288, 288 e281.

44. Bruno S, Stroffolini T, Colombo M, et al. Sustained virological response to interferon-alpha is associated with improved outcome in HCV-related cirrhosis: a retrospective study. *Hepatology.* 2007;45(3):579-587.

45. Veldt BJ, Heathcote EJ, Wedemeyer H, et al. Sustained virologic response and clinical outcomes in patients with chronic hepatitis C and advanced fibrosis. *Ann Intern Med.* 2007;147(10):677-684.

46. Lang K, Danchenko N, Gondek K, et al. The burden of illness associated with hepatocellular carcinoma in the United States. *J Hepatol.* 2009;50(1):89-99.

47. Yeh WS, Armstrong EP, Skrepnek GH, et al. Peginterferon alfa-2a versus peginterferon alfa-2b as initial treatment of hepatitis C virus infection: a cost-utility analysis from the perspective of the Veterans Affairs Health Care System. *Pharmacotherapy*. 2007;27(6):813-824.

48. Hornberger J, Farci P, Prati D, et al. The economics of treating chronic hepatitis C patients with peginterferon alpha-2a (40 kDa) plus ribavirin presenting with persistently normal aminotransferase. *J Viral Hepat.* 2006;13(6):377-386.

49. Martin CK, Hostetter JE, Hagan JJ. New opportunities for the management and therapy of hepatitis C in correctional settings. *Am J Public Health.* 2010;100(1):13-17.

50. Kuehne FC, Bethe U, Freedberg K, et al. Treatment for hepatitis C virus in human immunodeficiency virus-infected patients: clinical benefits and cost-effectiveness. *Arch Intern Med.* 2002; 162(22):2545-2556.

51. Hornberger J, Torriani FJ, Dieterich DT, et al. Cost-effectiveness of peginterferon alfa-2a (40kDa) plus ribavirin in patients with HIV and hepatitis C virus co-infection. *J Clin Virol.* 2006;36(4): 283-291.

52. Grieve R, Roberts J, Wright M, et al. Cost effectiveness of interferon alpha or peginterferon alpha with ribavirin for histologically mild chronic hepatitis C. *Gut.* 2006;55(9):1332-1338.

53. McHutchison JG, Lawitz EJ, Shiffman ML, et al. Peginterferon alfa-2b or alfa-2a with ribavirin for treatment of hepatitis C infection. *N Engl J Med.* 2009;361(6):580-593.

54. Manns MP, McHutchison JG, Gordon SC, et al. Peginterferon alfa-2b plus ribavirin compared with interferon alfa-2b plus ribavirin for initial treatment of chronic hepatitis C: a randomised trial. *Lancet*. 2001;358(9286):958-965.

55. Lindsay KL, Trepo C, Heintges T, et al. A randomized, doubleblind trial comparing pegylated interferon alfa-2b to interferon alfa-2b as initial treatment for chronic hepatitis C. *Hepatology*. 2001;34(2):395-403.

56. Buti M, Medina M, Casado MA, et al. A cost-effectiveness analysis of peginterferon alfa-2b plus ribavirin for the treatment of naive patients with chronic hepatitis C. *Aliment Pharmacol Ther.* 2003;17(5):687-694.

57. Shepherd J, Brodin H, Cave C, et al. Pegylated interferon alpha-2a and -2b in combination with ribavirin in the treatment of chronic hepatitis C: a systematic review and economic evaluation. *Health Technol Assess.* 2004;8(39):iii-iv, 1-125.

58. Malone DC, Tran TT, Poordad FF. Cost-efficacy analysis of peginterferon alfa-2b plus ribavirin compared with peginterferon alfa-2a plus ribavirin for the treatment of chronic hepatitis C. *J Manag Care Pharm.* 2005;11(8):687-694.

59. Brixner DI, Ye X, Chu TC, et al. Treatment persistence in and cost of therapy for patients with chronic hepatitis C: peginterferon alfa-2a plus ribavirin versus peginterferon alfa-2b plus ribavirin. *Am J Health Syst Pharm.* 2009;66(24):2171-2178.

60. Sullivan SD, Jensen DM, Bernstein DE, et al. Costeffectiveness of combination peginterferon alpha-2a and ribavirin compared with interferon alpha-2b and ribavirin in patients with chronic hepatitis C. *Am J Gastroenterol.* 2004;99(8):1490-1496.

61. Siebert U, Sroczynski G. Effectiveness and cost-effectiveness of initial combination therapy with interferon/peginterferon plus ribavirin in patients with chronic hepatitis C in Germany: a health technology assessment commissioned by the German Federal Ministry of Health and Social Security. *Int J Technol Assess Health Care.* 2005;21(1):55-65.

62. Gheorghe L, Baculea S. Cost-effectiveness of peginterferon alpha-2a and peginterferon alpha-2b combination regimens in genotype-1 naive patients with chronic hepatitis C. *Hepato-gastroenterology*. 2010;57(101):939-944.

63. Fonseca MC, Araujo GT, Araujo DV. Cost effectiveness of peginterferon alfa-2B combined with ribavirin for the treatment of chronic hepatitis C in Brazil. *Braz J Infect Dis.* 2009;13(3):191-199.

64. Lin WA, Tarn YH, Tang SL. Cost-utility analysis of different peg-interferon alpha-2b plus ribavirin treatment strategies as initial therapy for naive Chinese patients with chronic hepatitis C. *Aliment Pharmacol Ther.* 2006;24(10):1483-1493.

65. Annemans L, Warie H, Nechelput M, et al. A health economic model to assess the long term effects and cost-effectiveness of PEG IFN alpha-2a in hepatitis C virus infected patients. *Acta Gastroenterol Belg.* 2004;67(1):1-8.

66. Perrillo R, Rothstein KD, Rubin R, et al. Comparison of quality of life, work productivity and medical resource utilization of peginterferon alpha 2a vs the combination of interferon alpha 2b plus ribavirin as initial treatment in patients with chronic hepatitis C. *J Viral Hepat.* 2004;11(2):157-165.

67. Hassanein T, Cooksley G, Sulkowski M, et al. The impact of peginterferon alfa-2a plus ribavirin combination therapy on health-related quality of life in chronic hepatitis C. *J Hepatol.* 2004;40(4):675-681.

68. Wong JB, Davis GL, McHutchison JG, et al. Economic and clinical effects of evaluating rapid viral response to peginterferon alfa-2b plus ribavirin for the initial treatment of chronic hepatitis C. *Am J Gastroenterol.* 2003;98(11):2354-2362.

69. Fried MW, Shiffman ML, Reddy KR, et al. Peginterferon alfa-2a plus ribavirin for chronic hepatitis C virus infection. *N Engl J Med*. 2002;347(13):975-982.

70. Hadziyannis SJ, Sette H Jr, Morgan TR, et al. Peginterferonalpha2a and ribavirin combination therapy in chronic hepatitis C: a randomized study of treatment duration and ribavirin dose. *Ann Intern Med.* 2004;140(5):346-355.

71. Hezode C, Forestier N, Dusheiko G, et al. Telaprevir and peginterferon with or without ribavirin for chronic HCV infection. *N Engl J Med.* 2009;360(18):1839-1850.

72. Kwo PY, Lawitz EJ, McCone J, et al. Efficacy of boceprevir, an NS3 protease inhibitor, in combination with peginterferon alfa-2b and ribavirin in treatment-naive patients with genotype 1 hepatitis C infection (SPRINT-1): an open-label, randomised, multicentre phase 2 trial. *Lancet.* 2010;376(9742):705-716.

73. McHutchison JG, Everson GT, Gordon SC, et al. Telaprevir with peginterferon and ribavirin for chronic HCV genotype 1 infection. *N Engl J Med.* 2009;360(18):1827-1838.

74. McHutchison JG, Manns MP, Muir AJ, et al. Telaprevir for previously treated chronic HCV infection. *N Engl J Med.* 2010;362(14): 1292-1303.